Unambiguous scattering matrix for non-Hermitian systems

Andrey Novitsky, **Dmitry Lyakhov, **Dominik Michels, **Alexander A. Pavlov, **Alexander S. Shalin, **and Denis V. Novitsky, **4,5

¹Department of Theoretical Physics and Astrophysics, Belarusian State University, Nezavisimosti Avenue 4, 220030 Minsk, Belarus

²Visual Computing Center, King Abdullah University of Science and Technology, Thuwal 23955-6900, Kingdom of Saudi Arabia

³Institute of Nanotechnology of Microelectronics of the Russian Academy of Sciences, Leninsky Prospekt 32A, 119991 Moscow, Russia

⁴ITMO University, Kronverksky Prospekt 49, 197101 St. Petersburg, Russia

⁵B. I. Stepanov Institute of Physics, National Academy of Sciences of Belarus, Nezavisimosti Avenue 68, 220072 Minsk, Belarus



(Received 5 November 2019; accepted 27 March 2020; published 23 April 2020)

 \mathcal{PT} symmetry is a unique platform for light manipulation and versatile use in unidirectional invisibility, lasing, sensing, etc. Broken and unbroken \mathcal{PT} -symmetric states in non-Hermitian open systems are described by scattering matrices. A multilayer structure, as a simplest example of the open system, has no certain definition of the scattering matrix, since the output ports can be permuted. The uncertainty in definition of the exceptional points bordering \mathcal{PT} -symmetric and \mathcal{PT} -symmetry-broken states poses an important problem, because the exceptional points are indispensable in applications such as sensing and mode discrimination. Here we derive the proper scattering matrix from the unambiguous relation between the \mathcal{PT} -symmetric Hamiltonian and scattering matrix. We reveal that the exceptional points of the scattering matrix with permuted output ports are not related to the \mathcal{PT} symmetry breaking. Nevertheless, they can be employed for finding a lasing onset as demonstrated in our time-domain calculations and scattering-matrix pole analysis. Our results are important for various applications of the non-Hermitian systems including encircling exceptional points, coherent perfect absorption, \mathcal{PT} -symmetric plasmonics, etc.

DOI: 10.1103/PhysRevA.101.043834

I. INTRODUCTION

Scattering is a powerful tool for investigating diverse phenomena in nature. Due to the interaction of a probe particle (electron, neutron, photon, etc.) with a target, the former changes its characteristics, which can be measured by detectors. Independent of the type of probe particle, the description of such an open system can be performed via the scattering matrix connecting input and output channels [1].

One of the most demanded applications of scattering matrices is the parity-time (\mathcal{PT})-symmetric systems, implying invariance under simultaneous inversion of the spatial coordinates and time [2,3]. A \mathcal{PT} -symmetric system is an example of a non-Hermitian system with the Hamiltonian $\hat{H} \neq \hat{H}^{\dagger}$, where the superscript \dagger stands for the Hermitian conjugation. The \mathcal{PT} -symmetric non-Hermitian system can have a real-valued spectrum of the operator $\hat{H} = \hat{p}^2/2m + \hat{V}$, if the potential meets the condition $V(\mathbf{r}) = V^*(-\mathbf{r})$.

Being introduced in the framework of quantum mechanics, \mathcal{PT} symmetry has attracted a lot of attention in photonics recently (see the review articles [4–8]). Using the analogy between the Helmholtz and Schrödinger equations, one can determine an optical system's Hamiltonian with the real-valued spectrum. Dielectric permittivity ε plays the role of the potential in photonics. That is why the \mathcal{PT} symmetry requires $\varepsilon(\mathbf{r}) = \varepsilon^*(-\mathbf{r})$ in optics, i.e., loss and gain should be balanced. Remarkably, such systems can be

fabricated in different designs: the coupled waveguides [9], the two-dimensional array of waveguides [10,11], the passive multilayer [12], and the coupled meta-atom systems [13]. Along with an anisotropic transmission [14] and unidirectional invisibility [15,16], intriguing physics arises in the vicinity of exceptional points, where a phase transition between \mathcal{PT} - and non- \mathcal{PT} -symmetric phases occurs [7,8]. The exceptional points can be used as a platform for an optical omnipolarizer [17] and sensor with unprecedented sensibility [18,19]. In the \mathcal{PT} -symmetry-broken state, a system has exponentially decaying and amplifying modes, thus giving an opportunity for lasing [20–22] and coherent perfect absorption [23–25].

The scattering matrix can be written in terms of the Hamiltonian \hat{H} as $\hat{S} = \exp[-i\hat{H}(t-t_0)/\hbar]$, where \hbar is the reduced Planck constant. It relates the input wave at the moment t_0 with the output wave at the moment t. For the real-valued spectrum λ_n of the \mathcal{PT} -symmetric Hamiltonian, we naturally obtain the unimodular eigenvalues $s_n = \exp[-i\lambda_n(t-t_0)/\hbar]$ of the scattering matrix: $|s_n| = 1$. Thus, the eigenvalues s_n usually fully define whether the state of a system is \mathcal{PT} symmetric or not. However, this may not be the case, if the scattering matrix is introduced irrespective of the Hamiltonian. Then the input and output channels can be permuted resulting in scattering matrices with different eigenvalues. Uncertainty in the definition of the scattering matrix is inadmissible and can mislead during interpretation of results. Such situation arises for one-dimensional (1D) multilayer structures shown in Fig. 1. In this paper, we analyze the definitions of the scattering matrix widely used in PT-symmetry studies,

^{*}novitsky@bsu.by

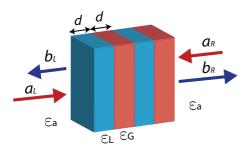


FIG. 1. \mathcal{PT} -symmetric multilayer system with alternating loss and gain slabs. We employ parameters d=50 nm and $\varepsilon_a=1$ throughout the paper.

discuss their physical meaning, and successfully solve the problem of unique choice of the scattering matrix.

II. PROBLEM OF THE SCATTERING MATRIX UNIQUENESS

The scattering matrix of a 1D \mathcal{PT} -symmetric multilayer system schematically shown in Fig. 1 is usually defined as

$$\hat{S}_1 = \begin{pmatrix} r_L & t \\ t & r_R \end{pmatrix}$$
 or $\hat{S}_2 = \begin{pmatrix} t & r_R \\ r_L & t \end{pmatrix}$, (1)

where t, r_L , and r_R are the complex transmission, reflectionto-the-left, and reflection-to-the-right coefficients, respectively. The definitions differ in how we write the vector of output fields: either $(b_L, b_R)^T = \hat{S}_1(a_L, a_R)^T$ or $(b_R, b_L)^T =$ $\hat{S}_2(a_L, a_R)^T$, where the superscript T means the transposition, and $a_{L,R}$ and $b_{L,R}$ are the input and output fields, respectively (see Fig. 1). It seems quite not important, which matrix should be used, because they result in the same output fields. However, this difference appears dramatically important when we are looking for the exceptional points bordering the \mathcal{PT} -symmetric and \mathcal{PT} -symmetry-broken states. Indeed, the eigenvalues $s_{1,2}$ of the scattering matrix should be unimodular ($|s_{1,2}| = 1$) in the \mathcal{PT} -symmetric state and inverse $(|s_1| = 1/|s_2|)$ in the \mathcal{PT} -symmetry-broken phase. The two definitions Eq. (1) of the scattering matrix provide different eigenvalues $s_{1,2}^{(1)} = (r_R + r_R)/2 \pm \sqrt{t^2 + (r_L - r_R)^2/4}$ and $s_{1,2}^{(2)} = t \pm \sqrt{r_L r_R}$ for \hat{S}_1 and \hat{S}_2 , respectively. Therefore, the violation of \mathcal{PT} symmetry appears under different conditions. This situation is confusing and unacceptable.

The scattering matrix \hat{S}_2 is used in most articles on \mathcal{PT} symmetry. Diverse phenomena have been described with its help including unidirectional invisibility [15], optical pulling [26], and photonic spin Hall effect [27]. Ambiguity of the definition of the scattering matrix was discussed in several works [14,28]. In particular, Ge *et al.* in Ref. [14] advocate for \hat{S}_1 justifying this by the decisive comparison. In particular, the exceptional points obtained using the scattering matrix \hat{S}_1 are in good correspondence to the lasing onset associated to breaking the loss-gain balance in \mathcal{PT} -symmetric structures [14]. This feature was used to predict the properties of the systems acting simultaneously as a laser and coherent perfect absorber [24,29,30], as well as to study the lasinglike nonstationary behavior above the \hat{S}_1 exceptional point [31].

Nevertheless, the matrix \hat{S}_1 is rarely exploited in comparison to \hat{S}_2 .

III. BALANCE OF THE LOSS AND GAIN

The \mathcal{PT} -symmetric phase is characterized by the balance of loss and gain. Therefore, first we try to solve the dilemma " \hat{S}_1 vs \hat{S}_2 " using the assumption that only a proper scattering matrix guarantees such a balance. The balance can be quantified as a zero difference between the energies concentrated in the loss and gain layers: $\Delta w = |\int_0^d |\mathbf{E}_L|^2 dz - \int_d^{2d} |\mathbf{E}_G|^2 dz|$. The energy balance is a property of the system and, therefore, can be calculated irrespective of the scattering matrix. To this end, we specify one of the input amplitudes $a_L = |a_L|$ and find the complex value a_R to reach the balance. Since a_R is characterized by the absolute value $|a_R|$ and the argument ϕ (in fact, the phase difference with a_L), we plot the condition of the balance (at given ε'') as curves in the coordinates ($|a_R/a_L|, \phi$) in Fig. 2(a). For a scattering matrix, the amplitudes take certain values being its eigenvector $(a_L, a_R)^T$. These amplitudes correspond to a point on the curve of the energy balance. In fact, for the scattering matrix \hat{S}_1 the energy balance is achieved at $|a_R| = |a_L|$, i.e., right and left input fields differ only in phase [point 2 in Fig. 2(a)]. The loss and gain for the scattering matrix \hat{S}_2 are balanced, when the left and right input fields are in phase, $\phi = 0$, and have different magnitudes $|a_R| \neq |a_L|$ [point 1 in Fig. 2(a)]. We emphasize, however, that the balance of loss and gain appears not only at the points 1 and 2, but occupy a curve. Each point on the curve has a symmetric energy distribution as demonstrated in Fig. 2(b) for points 1, 2, and 3 (the latter is calculated at $\varepsilon'' = 5$). Point 4 is displaced from the proper curve and, therefore, a nonsymmetric field distribution is seen in this case. Since the scattering matrices are related as $\hat{S}_2 = \begin{pmatrix} 0 & 1 \\ 1 & 0 \end{pmatrix} \hat{S}_1$, we can assume that the loss and gain balance in point 3 might correspond to another scattering matrix $\hat{S}_3 = B\hat{S}_1$, where B is an auxiliary matrix. Then there are infinitely many scattering matrices that can be obtained from \hat{S}_1 using the multiplication by this auxiliary matrix. So, the study of balance conditions cannot solve the problem of the proper scattering matrix.

IV. DERIVATION OF THE SCATTERING MATRIX

In quantum mechanics, a system is \mathcal{PT} symmetric if its Hamiltonian \hat{H} commutes with the parity \hat{P} and time \hat{T} operators. Such a non-Hermitian Hamiltonian can possess real eigenvalues λ , which can be found from the stationary Schrödinger equation, $\hat{H}\phi = \lambda\phi$. Time evolution of such a system follows from the temporal Schrödinger equation $i\hbar\partial\psi/\partial t = \hat{H}\psi$. If \hat{H} is time independent, one arrives at

$$\psi(\mathbf{r},t) = \exp\left(-\frac{i\hat{H}t}{\hbar}\right)\psi(\mathbf{r},0).$$
 (2)

This solution means that the initial state $\psi(\mathbf{r}, 0)$ is transformed into $\psi(\mathbf{r}, t)$ after some time t. The operator connecting the wave functions before and after scattering is a scattering matrix $\hat{S} = \exp(-i\hat{H}t/\hbar)$. Commutation $[\hat{S}, \hat{H}] = 0$ results in the same set of eigenfunctions for these operators: $\hat{S}\phi = \mu\phi$, where $\mu = \exp(-i\lambda t/\hbar)$. For a system in the \mathcal{PT} -

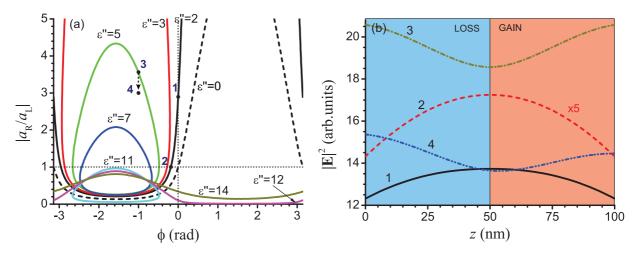


FIG. 2. (a) Curves of the loss and gain balance (difference of the energy in loss and gain layers) for different ε'' in a bilayer. (b) Energy density across the bilayer for points 1–4 in (a). $|a_R|$ and ϕ are the absolute value and argument of the complex amplitude a_R at fixed $a_L=1$. The real part of permittivity is $\varepsilon'=2$.

symmetric state, λ is real valued, hence μ is unimodular, $|\mu|=1$. It is important that the scattering operator is unambiguously determined by the Hamiltonian. We aim to find the scattering matrix for multilayer systems in a similar manner.

Let us consider 1D propagation of a plane electromagnetic wave through a \mathcal{PT} -symmetric multilayer system with dielectric permittivity $\varepsilon(z) = \varepsilon^*(-z)$. The 1D propagation implies dependence of the electric $\mathbf{E}(z,t)$ and magnetic $\mathbf{H}(z,t)$ fields on the single spatial coordinate z in the direction of the unit vector \mathbf{q} normal to the slabs. Then the Maxwell equations can be formally written in the form of the temporal Schrödinger equation

$$i\hbar \frac{\partial}{\partial t} \begin{pmatrix} \mathbf{H}(z,t) \\ \mathbf{E}(z,t) \end{pmatrix} = \hat{H} \begin{pmatrix} \mathbf{H}(z,t) \\ \mathbf{E}(z,t) \end{pmatrix},$$
 (3)

where the Hamiltonian is equal to

$$\hat{H} = i\hbar c \mathbf{q} \times \begin{pmatrix} 0 & -1 \\ \varepsilon^{-1}(z) & 0 \end{pmatrix} \frac{\partial}{\partial z}.$$
 (4)

For the \mathcal{PT} -symmetric multilayer, the Hamiltonian is invariant under the simultaneous space and time inversion. The scattering matrix $\hat{S} = \exp[-i\hat{H}t/\hbar]$ connects the fields before and after scattering as

$$\begin{pmatrix} \mathbf{H}(t) \\ \mathbf{E}(t) \end{pmatrix} = \hat{S} \begin{pmatrix} \mathbf{H}(0) \\ \mathbf{E}(0) \end{pmatrix}. \tag{5}$$

Without loss of generality, further we assume a specific polarization. The fields before scattering are the input fields $H_y(0) = H_y^{LR}(0) + H_y^{RL}(0)$ and $E_x(0) = E_x^{LR}(0) + E_x^{RL}(0)$: from left to right $H_y^{LR}(0)$, $E_x^{LR}(0) = \gamma_a H_y^{LR}(0)$ and from right to left $H_y^{RL}(0)$, $E_x^{RL}(0) = -\gamma_a H_y^{RL}(0)$, where $\gamma_a = 1/\sqrt{\varepsilon_a}$ is the surface impedance. Similarly, the output fields $H_y(t) = H_y^{LR}(t) + H_y^{RL}(t)$ and $E_x(t) = E_x^{LR}(t) + E_x^{RL}(t)$ after the scattering read $H_y^{LR}(t)$, $E_x^{LR}(t) = \gamma_a H_y^{LR}(t)$ and $H_y^{RL}(t)$, $E_x^{RL}(t) = -\gamma_a H_y^{RL}(t)$.

Introducing $a_L = H_y^{LR}(0)$, $a_R = H_y^{RL}(0)$, $b_L = H_y^{RL}(t)$, and $b_R = H_y^{LR}(t)$, we get

$$\begin{pmatrix} b_R + b_L \\ \gamma_a(b_R - b_L) \end{pmatrix} = \hat{S} \begin{pmatrix} a_L + a_R \\ \gamma_a(a_L - a_R) \end{pmatrix}.$$
 (6)

The scattering matrix can be written in terms of the reflection r_L , r_R and transmission t coefficients. By substituting the output fields $b_L = r_L a_L + t a_R$ and $b_R = r_R a_R + t a_L$ into Eq. (6), we have

$$\hat{S} = \begin{pmatrix} t + (r_R + r_L)/2 & -\gamma_a^{-1}(r_R - r_L)/2 \\ \gamma_a(r_R - r_L)/2 & t - (r_R + r_L)/2 \end{pmatrix}.$$
(7)

This scattering matrix is unambiguously connected to the \mathcal{PT} -symmetric Hamiltonian and therefore correctly describes exceptional points and \mathcal{PT} -symmetry violation. The matrix (7) can be presented as $\hat{S}=A\hat{S}_2A^{-1}$, where $A=-\frac{1}{2\gamma_a}\begin{pmatrix}1&1\\\gamma_a&-\gamma_a\end{pmatrix}$ is the orthogonal rotation matrix. That is why the eigenvalues of the scattering matrices \hat{S} and \hat{S}_2 coincide. Thus, the matrix \hat{S}_2 can be used for correct prediction of the exceptional points, where the \mathcal{PT} symmetry gets broken.

The derivation of the scattering matrix (7) discussed above can be supported by additional arguments. If the field is incident from the left, the input field is characterized solely by the amplitude a_L , while the output fields equal $b_L = r_L a_L$ and $b_R = t a_L$. Plugging them into Eq. (5) yields

$$\hat{S} \begin{pmatrix} 1 \\ \gamma_a \end{pmatrix} = \begin{pmatrix} t + r_L \\ \gamma_a (t - r_L) \end{pmatrix}. \tag{8}$$

When the field comes in from the right-hand side, we have the analogous equation, where r_L and γ_a are replaced with r_R and $-\gamma_a$, respectively:

$$\hat{S} \begin{pmatrix} 1 \\ -\gamma_a \end{pmatrix} = \begin{pmatrix} t + r_R \\ -\gamma_a (t - r_R) \end{pmatrix}. \tag{9}$$

Equations (8) and (9) represent four equations for four unknown elements of the scattering matrix. Solution of these equations gives the same Eq. (7).

V. PHYSICAL MEANING OF THE EXCEPTIONAL POINTS

A. General remarks

Using the generalized unitarity relation $r_L r_R = t^2 (1 - |t|^{-2})$, the eigenvalues of the scattering matrices can be represented as $s_{1,2} = q(1 \pm \sqrt{1 - |q|^{-2}})$, where $q = (r_L + r_R)/2$ for \hat{S}_1 and q = t for \hat{S}_2 and \hat{S} . Then the \mathcal{PT} -symmetric state corresponds to $|q|^2 < 1$ resulting in $|s_{1,2}| = 1$. For $|q|^2 > 1$, we arrive at the \mathcal{PT} -symmetry-broken state with $|s_1| = 1/|s_2|$.

The \mathcal{PT} -symmetric phase for \hat{S}_2 corresponds to $|t|^2 < 1$, while exceptional points follow from |t| = 1. The exceptional points of the matrix \hat{S}_1 are defined by the condition $|r_L + r_R| = 2$. Remarkably, it can be met for the great values of reflectances $|r_L|^2$ and $|r_R|^2$, if the difference of arguments $|\operatorname{Arg}(r_L) - \operatorname{Arg}(r_R)|$ is around π . So, the \mathcal{PT} symmetry breaking via \hat{S}_1 may occur near poles of the reflection and transmission coefficients and can be used as a predictor of lasing as discussed in Refs. [14,24,31].

B. Time-domain simulations

Further we shed light on the role of the exceptional points of \hat{S}_1 using time-domain calculations of the wave propagation through the bilayer with parameters $\varepsilon'=4$ and d=50 nm. Treating the loss and gain materials as two-level media, we numerically solve the Maxwell-Bloch equations [32] for the complex amplitude of microscopic (atomic) polarization ρ , the difference between populations of the ground and excited states w, and electric field amplitude A:

$$\frac{d\rho}{d\tau} = il\Omega w + i\rho\delta - \gamma_2\rho, \tag{10}$$

$$\frac{dw}{d\tau} = 2i(l^*\Omega^*\rho - \rho^*l\Omega) - \gamma_1(w - w_{eq}), \tag{11}$$

$$\frac{\partial^{2}\Omega}{\partial\xi^{2}} - n_{d}^{2}\frac{\partial^{2}\Omega}{\partial\tau^{2}} + 2i\frac{\partial\Omega}{\partial\xi} + 2in_{d}^{2}\frac{\partial\Omega}{\partial\tau} + (n_{d}^{2} - 1)\Omega$$

$$= 3\alpha l \left(\frac{\partial^{2}\rho}{\partial\tau^{2}} - 2i\frac{\partial\rho}{\partial\tau} - \rho\right), \tag{12}$$

where $\tau = \omega t$ and $\xi = kz$ are, respectively, the dimensionless time and distance, $\Omega = (\mu/\hbar\omega)A$ is the normalized Rabi frequency, ω is the light circular frequency, $k = \omega/c$ is the wave number in vacuum, c is the speed of light, \hbar is the reduced Planck constant, and μ is the dipole moment of the quantum transition. Dimensionless parameter $\alpha =$ $\omega_L/\omega = 4\pi \mu^2 C/3\hbar\omega$ is the light-matter coupling strength, where ω_L is the Lorentz frequency and C is the concentration of two-level atoms. $\delta = (\omega_0 - \omega)/\omega$ is the detuning of the light frequency ω from the frequency ω_0 of the atomic resonance. Normalized relaxation rates of population $\gamma_1 = 1/(\omega T_1)$ and polarization $\gamma_2 = 1/(\omega T_2)$ are expressed by means of the longitudinal T_1 and transverse T_2 relaxation times. Influence of the polarization of the background dielectric having real-valued refractive index $n_d = \sqrt{\varepsilon'}$ on the embedded active particles is taken into account by the localfield enhancement factor $l = (n_d^2 + 2)/3$ [33,34].

Equilibrium population difference $w_{\rm eq}$ plays the role of a pumping parameter: it changes from $w_{\rm eq}=1$ (no pump, purely lossy medium) via $w_{\rm eq}=0$ (no loss or gain, satu-

rated medium) to $w_{\rm eq}=-1$ (maximal pump, fully inverted medium). In the steady-state approximation, when a saturation can be neglected ($\Omega \ll \Omega_{\rm sat} = \sqrt{\gamma_1(\gamma_2^2+\delta^2)/4l^2\gamma_2}$), one can obtain the expression for the effective permittivity of the two-level medium at the exact resonance $\delta=0$ [35]: $\varepsilon_{\rm eff}=\varepsilon'+i\varepsilon''\approx n_d^2+3il^2\omega_L T_2 w_{\rm eq}$. We assume that the ${\cal PT}$ -symmetric bilayer is composed of a lossy ($\varepsilon_{\rm eff+}$) and gain ($\varepsilon_{\rm eff-}$) layers, where [31]

$$\varepsilon_{\text{eff}\pm} \approx n_d^2 \pm 3il^2 \omega_L T_2 |w_{eq}|.$$
 (13)

The system is obviously \mathcal{PT} symmetric, because the necessary condition $\varepsilon(z) = \varepsilon^*(-z)$ is satisfied.

Equations (10)–(12) are solved numerically using the finite-difference approach developed in Ref. [36]. An initial value of the population difference is $w(t=0)=w_{\rm eq}$. In our calculations, we assume $\delta=0$ (exact resonance), $n_d=2$, $\omega_L=10^{11}~{\rm rad\,s^{-1}}$, $T_1=1~{\rm ns}$, and $T_2=50~{\rm ps}$. These parameters correspond to the semiconductor quantum dots as the active particles [37,38]. The loss and gain layers have the same thickness $d=50~{\rm nm}$. The incident monochromatic light has the wavelength $\lambda=1~\mu{\rm m}$ and the intensity much lower than the saturation intensity. These parameters might correspond, e.g., to the quantum dots as two-level atoms, but the other systems with properly chosen parameters can also be considered. The side-pumping scheme similar to that realized by Wong *et al.* [25] can be employed for excitation of the materials.

In Fig. 3(a), we compare the transmittance and reflectance calculated using the time-domain (TD) and transfer-matrix (TM) techniques. The positions of the exceptional points EP⁽¹⁾ and EP⁽²⁾ for the corresponding scattering matrices \hat{S}_1 and \hat{S}_2 divide the whole space of ε'' into three regions. There is a good agreement between the TD and TM methods at low ε'' (first region), including the position of EP⁽²⁾ corresponding to the condition of a unidirectional reflectionlessness [14]. Between the exceptional points EP⁽¹⁾ and EP⁽²⁾ (second region), there is a divergence between the results given by the TD and TM methods, in accordance with the previous observations [31]. Both reflectances and transmittance are larger for the TM approach. There are several reasons for this discrepancy. First, the linearized expression for permittivity (13) used in TM calculations gives less correct results for larger gain and loss, since it does not take into account the nonlinear effect of saturation. As a result, the TM method neglecting nonlinearity gives somewhat overestimated transmission and reflection in comparison to the TD simulations. Second, the spatial discretization used in the TD simulations can influence the calculations for large gain, since the amplification of radiation per every spatial step becomes more significant. Nevertheless, the general trends of transmission and reflection change are consistent for both calculation methods.

Above the EP⁽¹⁾ (third region), the situation dramatically changes because the system loses stability and goes into the lasinglike mode described within the TD technique. The development of lasing can be more vividly observed in the temporal dynamics illustrated in Fig. 3(b): a comparatively small increase in ε'' results in the transfer from the regime of a stationary state establishment to exponentially increasing intensity. Limited by the saturation, the exponential increase

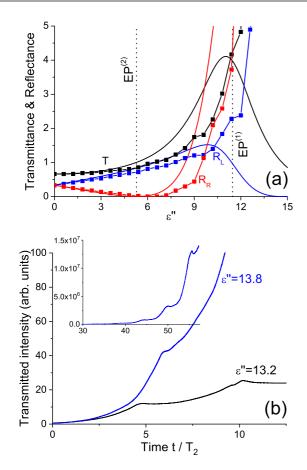


FIG. 3. (a) Transmittance T and reflectances R_L and R_R of the loss-gain bilayer with $\varepsilon'=4$ and d=50 nm as a function of ε'' . The results of calculation using the transfer-matrix method and Maxwell-Bloch equations are shown by the solid lines and symbols, respectively. Vertical dotted lines mark positions of the exceptional points calculated using the scattering matrices \hat{S}_1 (EP⁽¹⁾) and \hat{S}_2 (EP⁽²⁾). (b) Temporal profiles of transmitted intensity for ε'' just below and above the lasing threshold near the EP⁽¹⁾. The inset shows the curve for $\varepsilon''=13.8$ on the longer scale.

results in the formation of a powerful pulse as analyzed in Ref. [31]. Here we show only proof-of-concept results and the values of ε'' necessary for observing these effects can be made much lower for the greater number of layers and thicker slabs.

Thus, from the dynamical considerations, we deduce three regimes of the light interaction: (i) the \mathcal{PT} -symmetric state with balanced loss and gain below the $EP^{(2)}$, (ii) the \mathcal{PT} -symmetry-broken state with imbalanced loss and gain, but nevertheless stationary levels of reflection and transmission (between $EP^{(1)}$ and $EP^{(2)}$), and (iii) the \mathcal{PT} -symmetry-broken state with nonstationary (lasinglike) mode of radiation above $EP^{(1)}$. Wave propagation in a \mathcal{PT} -symmetric system emulates propagation in a lossless medium with T < 1, when the loss and gain compensate each other. This qualitatively explains that T > 1 requires violation of the \mathcal{PT} symmetry in agreement with the \hat{S}_2 behavior. By contrast, the lasing phenomenon is not connected with the \mathcal{PT} symmetry breaking. This latter regime needs to be discussed in more detail.

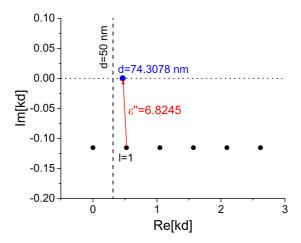


FIG. 4. The positions of the poles in the complex-frequency plane. The cases of the lossless bilayer (black dots) and the bilayer with $\varepsilon'' = 6.8245$ (blue dot) are shown.

C. Lasing onset and pole analysis

Lasing is usually associated with poles of the scattering matrix arising at the real frequencies, where both reflection and transmission coefficients tend to infinity. In the case of a bilayer with refractive indices $n_L = \sqrt{\varepsilon_L}$ and $n_G = \sqrt{\varepsilon_G}$, positions of the poles in the complex frequency plane can be found semianalytically from equation

$$\left(\frac{n_L}{n_G} + \frac{n_G}{n_L}\right) \tan k dn_L \tan k dn_G$$

$$+i \left[\left(n_L + \frac{1}{n_L}\right) \tan k dn_L + \left(n_G + \frac{1}{n_G}\right) \tan k dn_G\right]$$

$$-2 = 0, \tag{14}$$

where $kd = 2\pi d/\lambda$ is the normalized frequency. Solving Eq. (14), one obtains the positions of the poles on the complex-frequency plane (Re[kd], Im[kd]). The lossless structure (real n_L , n_G) has a series of poles located in the lower half of the complex-frequency plane, i.e., at Im[kd] < 0(see the black dots in Fig. 4). Introducing loss and gain, one can shift these singularities towards the real axis. When the pole reaches the real axis, so that Im[kd] = 0, the system starts lasing. The corresponding value of ε'' is usually treated as a lasing threshold. In Fig. 4, we show a trajectory of the first nonzero pole (l = 1) that appears at the real axis at $\varepsilon'' = 6.8245$. For the parameters considered above ($\varepsilon' = 2$, $\lambda = 1 \mu m$), we obtain the necessary thickness of the layers as d = 74.3078 nm. This value is larger than d = 50 nm used in our time-domain simulations and marked with a vertical dashed line in Fig. 4.

Thus, the conditions of the pole appearance are not met in Fig. 3. Nevertheless, the lasinglike response is still feasible in this nonpole regime, though it requires a much stronger gain $\varepsilon'' > 13$ [see Fig. 3(b)] that is almost twice as large compared with the lasing at the pole. To make the difference even more clear, in Fig. 5 we plot the same quantities as in Fig. 3(a), but now at the pole. One can see that in contrast to the nonpole case, the transmittance and reflectance for the parameters corresponding to the pole show almost unbounded growth as

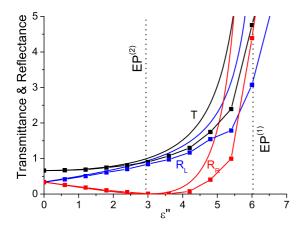


FIG. 5. The same as in Fig. 3(a), but for d = 74.308 nm (near the pole shown in Fig. 4).

we get closer to the EP⁽¹⁾. This is definitely associated with the lasing onset.

To explain the behavior of waves in the vicinity of the pole, we will make several remarks. First, it should be noted that we deal with an external wave interacting with the gaincontaining system. This implies that the frequency of the radiation is externally prescribed and amplification and instability analysis can be performed only at this *single* frequency. On the contrary, the "true" lasing develops from the radiation fluctuations at all frequencies, while the lasing frequency is governed by the parameters of the structure (cavity) and the gain medium. Since the pole provides the lowest instability threshold, the lasing frequency usually corresponds to the pole conditions. Second, we stress that the availability of the poles is sufficient, but not necessary for the lasing onset in the case of external irradiation considered. This is absolutely reasonable, since the poles are the geometric (zero-dimensional) points, which can be reached only with the perfect tunability of the system parameters (in our case, the precise values of the frequency and layer thickness). The instability outside the singular points is achieved in nonoptimal conditions (for larger gain), so that the reflectance and transmittance of the structure are not infinite, but reach certain large enough values.

Returning to the meaning of the exceptional points, we note that the exceptional points of \hat{S}_1 allow us to approximately predict the lasing threshold, in accordance with the instability of the light propagation shown in Fig. 3(b). Since the transmittance in this case should be greater than 1, the EP⁽¹⁾ appears at the larger ε'' than the EP⁽²⁾. This means that the EP⁽¹⁾ can be used as a lasing predictor, even when the conditions of a pole appearance are not fulfilled.

VI. CONCLUSION

We have solved an important problem regarding the correct form of the scattering matrix of a photonic non-Hermitian system and thus determined conditions of the \mathcal{PT} symmetry breaking. In particular, we have derived the scattering matrix of the 1D multilayer heterostructure unequivocally related to the \mathcal{PT} -symmetric Hamiltonian. It should be used for the correct prediction of the exceptional points (when transmittance T=1) and \mathcal{PT} -symmetry breaking (when T>1), solving the dilemma of the proper scattering matrix. Exceptional points of the scattering matrix with permuted output ports (when the sum of reflection coefficients $|r_L + r_R| = 2$) are of great importance, too, since they can roughly predict the lasinglike regime. The lasing has nothing to do with the symmetry breaking, but it is related to the development of instability in the dynamic system. The described theory is not limited by the multilayer structures, but can be adapted to any non-Hermitian open system. The discussed issues might be applied for analysis of the sensing and lasing designs possessing fascinating sensibility and modal structure.

ACKNOWLEDGMENTS

The work was supported by the Belarusian Republican Foundation for Fundamental Research (Project No. F18R-021) and the Russian Foundation for Basic Research (Projects No. 18-02-00414, No. 18-52-00005, and No. 18-32-00160). Numerical simulations of light interaction with resonant media were supported by the Russian Science Foundation (Project No. 18-72-10127). D.L. and D.M. were supported by KAUST under individual baseline funding.

^[1] R. G. Newton, *Scattering Theory of Waves and Particles* (Springer-Verlag, Berlin/Heidelberg, 1982).

^[2] C. M. Bender and S. Boettcher, Real Spectra in Non-Hermitian Hamiltonians having \mathcal{PT} Symmetry, Phys. Rev. Lett. **80**, 5243 (1998).

^[3] C. M. Bender, Making sense of non-Hermitian Hamiltonians, Rep. Prog. Phys. 70, 947 (2007).

^[4] A. A. Zyablovsky, A. P. Vinogradov, A. A. Pukhov, A. V. Dorofeenko, and A. A. Lisyansky, PT symmetry in optics, Phys. Usp. 57, 1063 (2014).

^[5] L. Feng, R. El-Ganainy, and L. Ge, Non-Hermitian photonics based on parity-time symmetry, Nat. Photonics 11, 752 (2017).

^[6] R. El-Ganainy, K. G. Makris, M. Khajavikhan, Z. H. Musslimani, S. Rotter, and D. N. Christodoulides, Non-Hermitian physics and PT symmetry, Nat. Phys. 13, 11 (2018).

^[7] S. K. Özdemir, S. Rotter, F. Nori, and L. Yang, Parity-time

symmetry and exceptional points in photonics, Nat. Mater. 18, 783 (2019).

^[8] M.-A. Miri and A. Alu, Exceptional points in optics and photonics, Science 363, eaar7709 (2019).

^[9] C. E. Rüter, K. G. Makris, R. El-Ganainy, D. N. Christodoulides, M. Segev, and D. Kip, Observation of parity-time symmetry in optics, Nat. Phys. 6, 192 (2010).

^[10] A. Regensburger, C. Bersch, M.-A. Miri, G. Onishchukov, D. N. Christodoulides, and U. Peschel, Parity-time synthetic photonic lattices, Nature (London) 488, 167 (2012).

^[11] M. Kremer, T. Biesenthal, L. J. Maczewsky, M. Heinrich, R. Thomale, and A. Szameit, Demonstration of a two-dimensional PT-symmetric crystal, Nat. Commun. 10, 435 (2019).

^[12] L. Feng, X. Zhu, S. Yang, H. Zhu, P. Zhang, X. Yin, Y. Wang, and X. Zhang, Demonstration of a large-scale optical exceptional point structure, Opt. Express 22, 1760 (2014).

^[13] M. Lawrence, N. Xu, X. Zhang, L. Cong, J. Han, W. Zhang,

- and S. Zhang, Manifestation of \mathcal{PT} Symmetry Breaking in Polarization Space with Terahertz Metasurfaces, Phys. Rev. Lett. **113**, 093901 (2014).
- [14] L. Ge, Y. D. Chong, and A. D. Stone, Conservation relations and anisotropic transmission resonances in one-dimensional *PT*symmetric photonic heterostructures, Phys. Rev. A 85, 023802 (2012).
- [15] Z. Lin, H. Ramezani, T. Eichelkraut, T. Kottos, H. Cao, and D. N. Christodoulides, Unidirectional Invisibility Induced by PT-Symmetric Periodic Structures, Phys. Rev. Lett. 106, 213901 (2011).
- [16] L. Feng, Y.-L. Xu, W. S. Fegadolli, M.-H. Lu, J. E. B. Oliveira, V. R. Almeida, Y.-F. Chen, and A. Scherer, Experimental demonstration of a unidirectional reflectionless parity-time metamaterial at optical frequencies, Nat. Mater. 12, 108 (2013).
- [17] A. U. Hassan, B. Zhen, M. Soljacic, M. Khajavikhan, and D. N. Christodoulides, Dynamically Encircling Exceptional Points: Exact Evolution and Polarization State Conversion, Phys. Rev. Lett. 118, 093002 (2017).
- [18] W. Chen, S. K. Özdemir, G. Zhao, J. Wiersig, and L. Yang, Exceptional points enhance sensing in an optical microcavity, Nature (London) **548**, 192 (2017).
- [19] H. Hodaei, A. U. Hassan, S. Wittek, H. Garcia-Gracia, R. El-Ganainy, D. N. Christodoulides, and M. Khajavikhan, Enhanced sensitivity at higher-order exceptional points, Nature (London) 548, 187 (2017).
- [20] L. Feng, Z. J. Wong, R.-M. Ma, Y. Wang, and X. Zhang, Single-mode laser by parity-time symmetry breaking, Science 346, 972 (2014).
- [21] H. Hodaei, M.-A. Miri, M. Heinrich, D. N. Christodoulides, and M. Khajavikhan, Parity-time-symmetric microring lasers, Science 346, 975 (2014).
- [22] Z. Gu, N. Zhang, Q. Lyu, M. Li, S. Xiao, and Q. Song, Experimental demonstration of \mathcal{PT} -symmetric stripe lasers, Laser Photon. Rev. 10, 588 (2016).
- [23] S. Longhi, \mathcal{PT} -symmetric laser absorber, Phys. Rev. A **82**, 031801(R) (2010).
- [24] Y. D. Chong, L. Ge, and A. D. Stone, Symmetry Breaking and Laser-Absorber Modes in Optical Scattering Systems, Phys. Rev. Lett. 106, 093902 (2011).

- [25] Z. J. Wong, Y.-L. Xu, J. Kim, K. O'Brien, Y. Wang, L. Feng, and X. Zhang, Lasing and anti-lasing in a single cavity, Nat. Photonics 10, 796 (2016).
- [26] R. Alaee, J. Christensen, and M. Kadic, Optical Pulling and Pushing Forces in Bilayer PT-Symmetric Structures, Phys. Rev. Appl. 9, 014007 (2018).
- [27] X. Zhou, X. Lin, Z. Xiao, T. Low, A. Alù, B. Zhang, and H. Sun, Controlling photonic spin Hall effect via exceptional points, Phys. Rev. B 100, 115429 (2019).
- [28] A. Mostafazadeh, Scattering theory and \mathcal{PT} -symmetry, in *Parity-Time Symmetry and its Applications*, edited by D. Christodoulides and J. Yang (Springer, New York, 2018), pp. 75–121.
- [29] V. Achilleos, Y. Aufegan, and V. Pagneux, Scattering by Finite Periodic \mathcal{PT} -Symmetric Structures, Phys. Rev. Lett. 119, 243904 (2017).
- [30] D. V. Novitsky, CPA-laser effect and exceptional points in PTsymmetric multilayer structures, J. Opt. 21, 085101 (2019).
- [31] D. V. Novitsky, A. Karabchevsky, A. V. Lavrinenko, A. S. Shalin, and A. V. Novitsky, PT symmetry breaking in multilayers with resonant loss and gain locks light propagation direction, Phys. Rev. B 98, 125102 (2018).
- [32] D. V. Novitsky, Femtosecond pulses in a dense two-level medium: Spectral transformations, transient processes, and collisional dynamics, Phys. Rev. A 84, 013817 (2011).
- [33] M. E. Crenshaw, Comparison of quantum and classical local-field effects on two-level atoms in a dielectric, Phys. Rev. A 78, 053827 (2008).
- [34] N. Bloembergen, Nonlinear Optics (Benjamin, New York, 1965).
- [35] D. V. Novitsky, V. R. Tuz, S. L. Prosvirnin, A. V. Lavrinenko, and A. V. Novitsky, Transmission enhancement in loss-gain multilayers by resonant suppression of reflection, Phys. Rev. B 96, 235129 (2017).
- [36] D. V. Novitsky, Compression of an intensive light pulse in photonic-band-gap structures with a dense resonant medium, Phys. Rev. A **79**, 023828 (2009).
- [37] *Handbook of Optical Constants of Solids*, edited by E. D. Palik (Academic, San Diego, 1998).
- [38] J.-C. Diels and W. Rudolph, *Ultrashort Laser Pulse Phenomena*, 2nd ed. (Academic, San Diego, 2006).